

Presenting today





Disclaimer

This presentation has been prepared by Bone Therapeutics SA (the "Company") to provide an overview of the Company (and, together with its shareholders, subsidiaries and associated companies, the "Group"). For the purposes of this notice, "Presentation" means this document, its contents or any part of it, any oral presentation, any question or answer session and any written or oral material discussed or distributed during the Presentation meeting. This Presentation may not be copied, distributed, reproduced or passed on, directly or indirectly, in whole or in part, or disclosed by ay recipient, to any other person (whether within or outside such person's organisation or firm) or published in whole or in part, for any purpose or under any circumstances. This Presentation is an advertisement and not a prospectus. Save as set out below, the Presentation has been prepared on the basis of information held by the Group and also from publicly available information. This information, which does not purport to be comprehensive, has not been independently verified by or on behalf of the Group. The Presentation does not constitute an audit or due diligence review and should not be construed as such.

This Presentation contains information on the Company's markets and competitive position, and more specifically, on the size of its markets. This information has been drawn from various sources or from the Company's own estimates. Investors should not base their investment decision on this information. This Presentation also contains certain forward-looking statements." These forward-looking statements can be identified by the use of forward-looking terminology, including the terms "believes", "estimates", "anticipates", "expects", "intends", "plans", "may", "will" or "should" or, in each case, their negative or other variations or comparable terminology or by their context. These statements are not guarantees of the Company's future performance. These forward-looking statements relate to the Company's future prospects, developments and marketing strategy and are based on analysis of estimates not yet determinable. Forward-looking statements are subject to a variety of risks and uncertainties as they relate to future events and are dependent on circumstances that may or may not materialize in the future. The Company draws your attention to the fact that forward-looking statements cannot under any circumstance be construed as a guarantee of the Company's future performance and that the Company's actual financial position, results and cash flow, as well as the trends in the sector in which the Company operates may differ materially from those proposed or reflected in the forward-looking statements contained in this document and the accompanying oral presentation, such results, cash-flows and developments in the sector in which the Company's future results or developments. Certain figures and numbers appearing in this document and the accompanying oral presentation have been rounded. Consequently, the total amounts and percentages appearing in the tables are therefore not necessarily equal to the sum of the individually rounded figures, amounts or percentages.

Information relating to markets and other industry data pertaining to the Company's business included in this presentation has been obtained from internal surveys, scientific publications and publically available information. The main sources for industry information were peer-reviewed publications, sector association studies and government statistics. Bone Therapeutics has not independently verified information obtained from industry and public sources. Certain other information in this presentation regarding the industry reflects the Company's best estimates based upon information obtained from industry and public sources. Information from the Company's internal estimates and surveys has not been verified by any independent sources."

The information included in this presentation has been provided to you solely for your information and background and is subject to updating, completion, revision and amendment and such information may change materially. No person is under any obligation to update or keep current the information contained in this presentation and any opinions expressed in relation thereto are subject to change without notice. No representation or warranty, express or implied, is made as to the fairness, accuracy, reasonableness or completeness of the information contained herein. Neither the Company nor any other person accepts any liability for any loss howsoever arising, directly or indirectly, from this presentation or its contents.

This document and its contents may not be viewed by persons within the United States (within the meaning of Regulation S under the Securities Act) other than (i) by QIBs (Qualified Institutional Buyers) or (ii) in "offshore transactions" within the meaning of Regulation S. This document and any materials distributed in connection with this document are not directed to, or intended for distribution to or use by, any person or entity that is a citizen or resident or located in any locality, state, country or other jurisdiction where such distribution, availability or use would be contrary to law or regulation or which would require any registration or licensing within such jurisdiction. The distribution of this document in certain jurisdictions may be restricted by law and persons into whose possession this document comes should inform themselves about, and observe any such restrictions. This document does not constitute or form part of, and should not be construed as, an offer, solicitation or invitation to subscribe for, underwrite or otherwise acquire, any securities of the Company nor should it or any part of it form the basis of or be relied on in connection with any contract or commitment whatsoever.

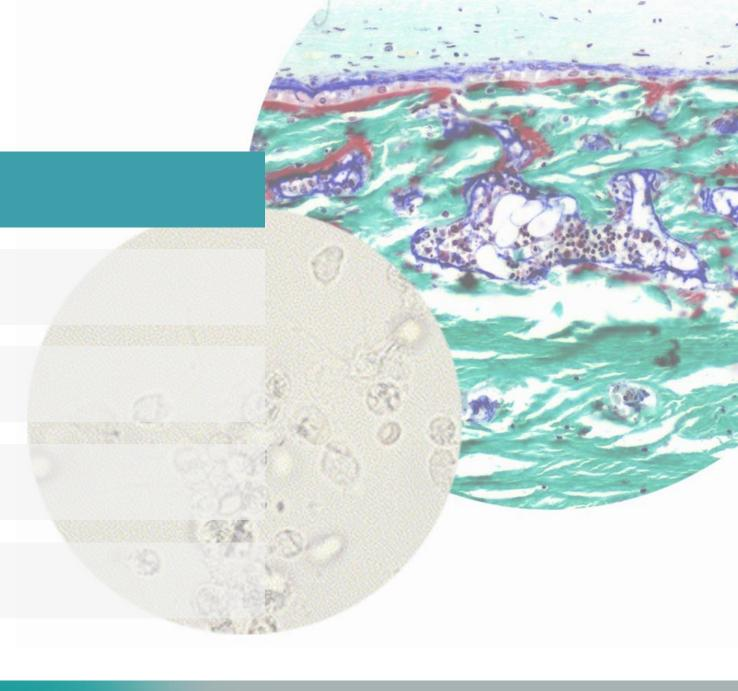
By reviewing this document and attending the meeting where this Presentation is made, you warrant, represent, acknowledge and agree to and with the Company and the Banks that (i) you and any persons you represent are either (a) QIBs or (b) are located outside the United States, (ii) you have read, agree to and will comply with the contents of this disclaimer including, without limitation, the obligation to keep this Presentation and its contents confidential, and that you will abide by the terms of any additional agreement in respect of confidentiality and non-disclosure which you may be asked to sign and (iii) you will not at any time have any discussion, correspondence or contact concerning the information in this Presentation with any third party without the prior written consent of the Company.

01 Welcome and introduction

02 Highlights H1 2021

03 Financial Results H1 2021

04 Outlook

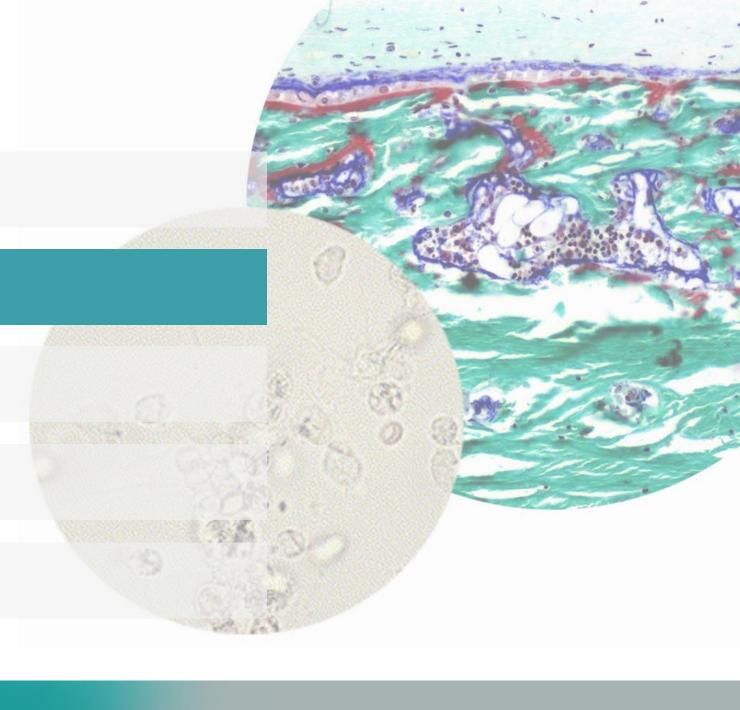


01 Welcome and introduction

02 Highlights H1 2021

03 Financial Results H1 2021

04 Outlook



Recent clinical developments



ALLOB – Phase Ilb Tibial fractures: Started treatment of patients in January 2021 - Slightly slower recruitment rate due to COVID-19 pandemic related factors



Initial **process development partnership** agreement with the mesenchymal stromal cell (MSC) specialist, **Rigenerand**



ALLOB – Phase IIa DU: Positive results published in the international peer-reviewed journal *Stem Cell Research & Therapy*



JTA-004 – Phase III: Despite JTA's favorable safety profile, primary and key secondary endpoints not met.

Seasoned Management Team













Anthony Ting, PhD
Chief Scientific Officer







HESI.

Jean-Luc Vandebroek
Chief Financial Officer



Miguel Forte, MD, PhD Chief Executive Officer











Stefanos Theoharis,
PhD
Chief Business Officer







LAZARD

Anne Leselbaum, MD
Chief Medical Officer









Anne-Sophie Lebrun,
PhD
Chief Operating Officer





Strengthening leadership team with key cell therapy hires to drive MSC platform forward



- Brings three decades of experience in strategic international clinical development, clinical operations and medical affairs.
- Previously Vice President Clinical Development at Aelix Therapeutics, Director Clinical Development at Tigenix (Takeda) and leadership positions at Almirall and Ipsen.



- Brings over 30 years of academic and industry experience in translational science and global regulatory filing, 20 years specifically in stromal cell-based therapeutics.
- Previously Vice President of Regenerative Medicine at Athersys and Principal Investigator and Head of the Novel Inhibitors Screening Group at the National University of Singapore.

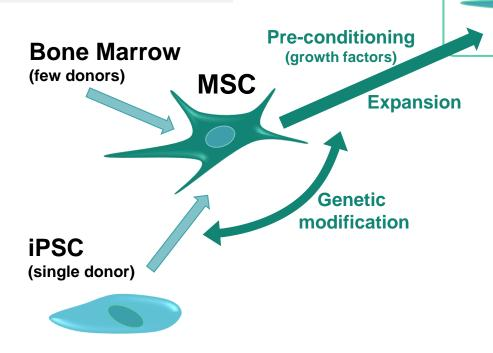


Bone Therapeutics iMSC Platform

Goal to become a leader in cell therapy by taking MSC therapies to the next level

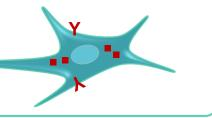
Optimize

- MSC sourcing
- Manufacturing flexibility, consistency, yield, even lower cost
- MSC functionality & efficacy



Modified MSC

Next Generation Engineered/Professional MSC for therapeutic purpose



Therapeutic targets Osteoarticular ALLOB — Clinical ND — Discovery Inflammation BT-20 — Pre-Clinical ND — Discovery Other ND — Discovery

MSCs and iPSCs

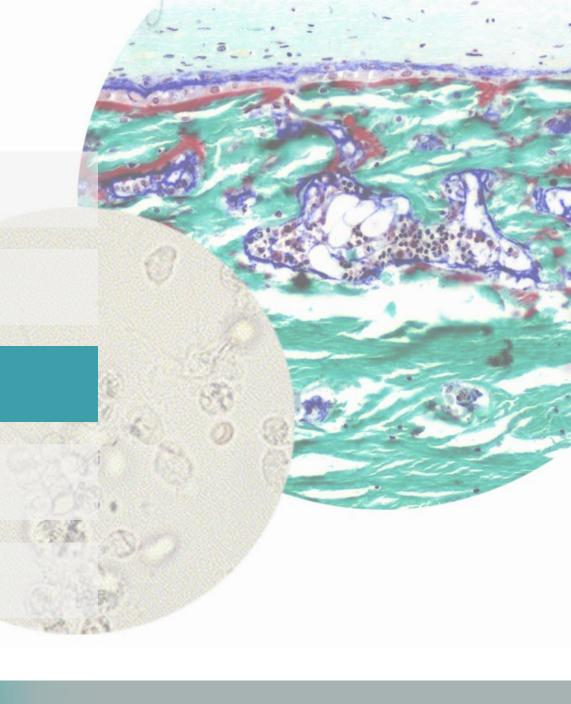
- Human iPSC: pluripotent, flexible, very large expansion capacity; 1st Clinical Trial in 2017
- In 2020, > 6,000 papers published on MSCs & 2,000 on iPSC, vs 3,500 and 1,000 in 2010
- 319 ongoing clinical trials in 2021 with MSCs and 54 with iPSCs for several cell types
- 10 MSC based products approved worldwide with 1 in EU and 1 in Canada, New Zealand
- Multiple significant deals on MSC and expanding on iPSC technology

01 Welcome and introduction

02 Highlights H1 2021

03 Financial Results H1 2021

04 Outlook



Key financial figures for the period ended 30 June 2021

Key financial

- Loan agreement with European Investment Bank (EIB) for up to €16M payable in 2 tranches of €8M each
- 1st tranche of €8M received early September 2021
- Net cash on 30 June 2021: €6.0M
- Net cash burn expected of ~€16-18M in 2021
- Cash runway into Q2 2022

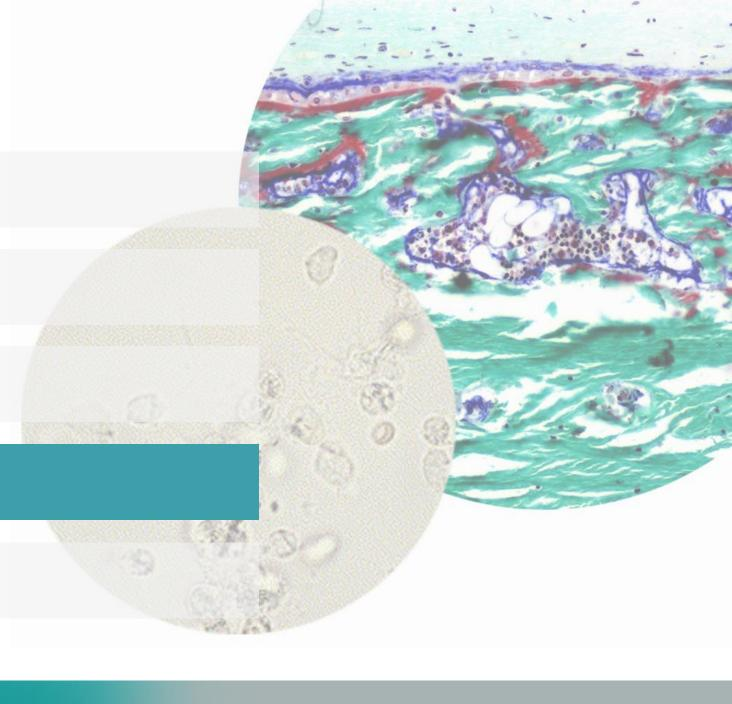
(€ million)	H1 2021	H1 2020
Operating income	0.77	0.73
Operating expenses	(6.49)	(8.11)
R&D expenses	(4.77)	(6.62)
G&A expenses	(1.73)	(1.49)
Operating result	(5.72)	(7.38)
Net result (excl. disc. operations)	(6.07)	(8.06)
Net cash flow	(8.64)	1.41
Operating activities	(8.30)	(9.52)
Investing activities	(0.05)	(0.09)
Financing activities	(2.37)	9.78
Net cash position (at end of period)	6.01	10.04

01 Welcome and introduction

02 Highlights H1 2021

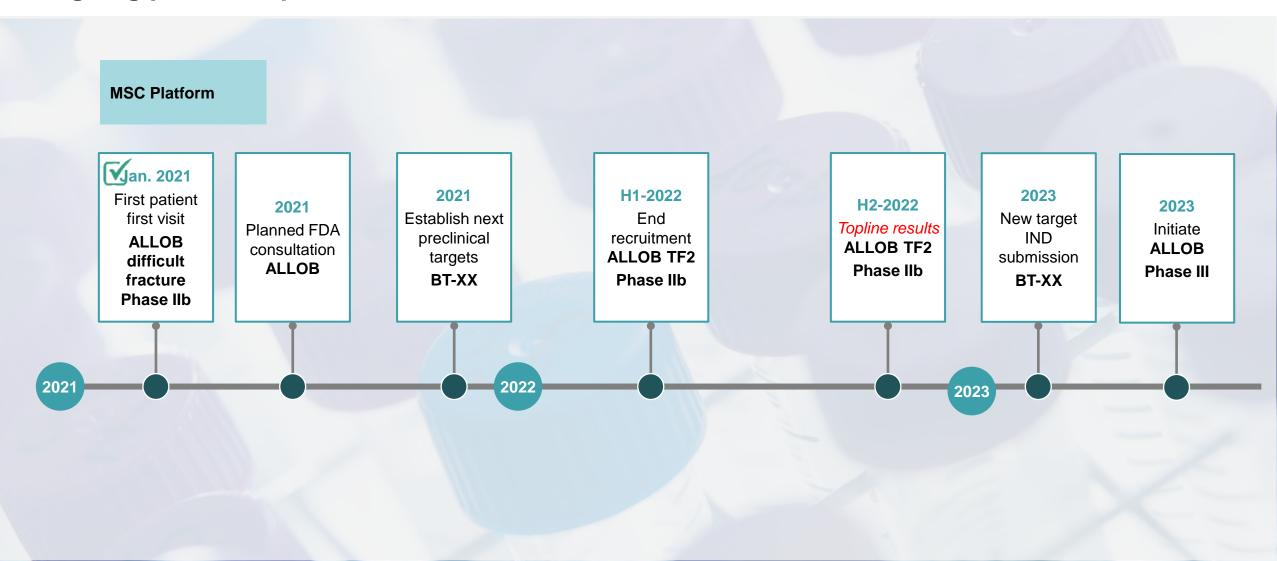
03 Financial Results H1 2021

04 Outlook



Recent Developments and Anticipated Next Steps

Ongoing partnership discussions



Key priorities for 2021-2022



Accelerating clinical development focusing ALLOB Phase IIb patient recruitment for clinical results in H2 2022



Expanding collaborations with potential business partners through strategic discussions for commercialization of clinical assets and acquisition of complementary technology



Investing in the differentiated iMSC platform through professionalization of cells for new target development

